# The Role of Space, Density and Migration in Social Dilemmas

Jacques Bara University of Warwick Coventry, United Kingdom jack.bara@warwick.ac.uk Fernando P. Santos University of Amsterdam Amsterdam, The Netherlands f.p.santos@uva.nl Paolo Turrini University of Warwick Coventry, United Kingdom p.turrini@warwick.ac.uk

#### **ABSTRACT**

Cooperation in multi-agent systems often entails a social dilemma. Cooperators pay a cost to improve public goods whereas defectors free-ride, reaping benefits without incurring any costs or even producing public bads. Much attention has been devoted to understanding cooperation in populations where agents interact with random peers (well-mixed), interact over complex networks, or interact in fixed spatial positions. In spatial settings with mobile agents, however, the effects of cooperation are circumscribed to arbitrary neighbourhoods and the stability of cooperation depends on individuals' capacity to move between sites and form dense clusters.

In this paper we study spatial public goods games in which agents either pollute (defectors) or clean (cooperators) their local area and can migrate to empty sites within range. We ask whether migration promotes cooperation and reduces the negative impacts of defection. Analytically and through agent-based simulations, we show that migration ultimately reduces the pollution felt per-capita in at least two ways: 1) polluters encourage eco-friendly neighbours to migrate away, eventually clustering with other cooperators 2) migration stabilises cooperation in dense population scenarios. Our results reveal a complex interaction between migration and density as key factors to promote cooperation in spatial social dilemmas.

#### **KEYWORDS**

Public Goods Games; Emergence of Cooperation; Agent-based Modelling and Simulation; Game Theory

#### **ACM Reference Format:**

Jacques Bara, Fernando P. Santos, and Paolo Turrini. 2023. The Role of Space, Density and Migration in Social Dilemmas. In Proc. of the 22nd International Conference on Autonomous Agents and Multiagent Systems (AAMAS 2023), London, United Kingdom, May 29 – June 2, 2023, IFAAMAS, 9 pages.

#### 1 INTRODUCTION

Social dilemmas pervade multi-agent systems [2, 9, 10, 14, 15, 20, 22, 24, 29, 33–35]. The challenges of such dilemmas have been captured, in a stylised way, through the well-known Prisoner's Dilemma Game and, its large-scale counterpart, the Public Goods Game. In the latter, agents in a group of size N can either cooperate — contributing c of their wealth to a common pot — or defect — free-riding in the contributions of others. This interaction results in a social dilemma, as cooperation is socially desirable yet, from the individual point of view, defection maximises an agent's payoff. The same dilemma ensues if cooperators are required to pay a cost to prevent producing a *public bad* or to reduce the chances of a

Proc. of the 22nd International Conference on Autonomous Agents and Multiagent Systems (AAMAS 2023), A. Ricci, W. Yeoh, N. Agmon, B. An (eds.), May 29 − June 2, 2023, London, United Kingdom. © 2023 International Foundation for Autonomous Agents and Multiagent Systems (www.ifaamas.org). All rights reserved.

future catastrophe, as it is the case in reducing urban pollution or solving climate change crises [16, 17, 27, 28].

In real-world scenarios, dilemmas of cooperation are often embedded in space – one paradigmatic example is polluting (defect) or cleaning (cooperate), which can be costly yet beneficial for individuals in a local area. Spatial settings can fundamentally impact the emergence and effects of cooperation: first, the effects of cooperation are felt on local neighbourhoods and their long-term consequences depend on how individuals are spatially assorted; second, even considering fixed agents (an assumption that we relax in this paper), cooperation can spread in spatial settings as they cluster together and benefit from a relative advantage compared with defectors [18]; finally, in the specific case of urban pollution, spatial proximity can mediate the diffusion of environmentally friendly technologies, as some empirical examples (chiefly, the imitation of household PV cell adoption between neighbours [26]) illustrate.

Besides introducing a definition of locality, spatial environments suggest that agents can move. While some models of spatial public good games have been analysed in the literature, the role of movement in fostering or hindering cooperation among agents acting in space is still not well understood. Here we develop a new model to understand how agents' mobility can impact cooperation dynamics.

Our Contribution. In this paper we study the conditions for which cooperation emerges on spatial public good games. Cooperators clean their immediate environment, contributing to increasing the payoffs of other agents, and defectors that pollute their surroundings, worsening their neighbours' conditions. Agents move around the space based on the perceived levels of pollution, migrating within a radius M, to an empty site with the least pollution.

We study how cooperation depends on migration range (M) analytically in small cases, finding the regimes in which a social dilemma arises and the migratory patterns that stabilise cooperation in dense cities. We then supplement the theory with simulations of the agent-based model<sup>1</sup>: first, with fixed strategies to isolate the effects of migration; second, with a behavioural model of imitation for a fixed size city; third, varying the density of the city we identify a transition from sparse to dense (rural to urban). We find that migration in dense enough areas allows cooperators to cluster together, thus reducing the per-capita pollution and stabilising cooperation in the long term evolution of the coevolutionary process.

In Section 2 we discuss related work after which we formalise our model in Section 3. In Section 4 we present our theoretical analysis which we then complement with computational experiments in Section 5. Finally we discuss the results and conclude in Section 6.

 $<sup>^1\</sup>mathrm{All}$  code, data and other supplementary materials (including animations) are openly available at https://github.com/JBara97/Pollution-Game.

#### 2 RELATED WORK

As in our model, many spatial games [5, 18, 19, 21, 23] consider the underlying space as a discrete periodic 2D lattice (also known as a toroidal lattice). Most previous works in spatial social dilemmas, however, assume that each location contains a fixed agent and dynamics result from strategy evolution. In settings with multiple agents in a site, it is often assumed that games are played within a site and not between sites [1]. As in [12], we consider the existence of empty sites and focus on the movement of agents. Our work adds the analysis of compound agents - the agglomeration of agents into collectives - and studies the effects of movement on their formation and on the agents' social welfare.

Some related contributions assume space to be continuous - reasonable for sufficiently large distances or population sizes - and focus on dynamical-systems, partial differential equations (PDE) and pattern formation. The work of [32] considers cooperators and defectors as species, that reproduce depending on the average payoff of the species, and that move via diffusion; an extension of which considered directed migration [7]. In these settings cooperators are universally attractive, defectors are repulsive, and the speed with which agents move depend on, for example, whether a defector is moving towards another cooperator.

Regarding the mechanisms for migration, some previous work considered that migration can be caused by success-driven agents [12], which move to a site where, under fictitious play, they would get a higher payoff. Despite some of the criticisms – notably experiments showing that humans are typically conditional cooperators [4, 6, 8] who do *not* look at payoffs and may show other forms of cooperation that punish misbehaviour [13] – this assumption remains widely used and appealing. Previous agent-based simulations studying cooperation in spatial settings with mobile agents have also found that mobility, by allowing cooperators to cluster together, stabilise pro-social actions [11, 12, 25], but their interaction model ignores the long range effects of undesirable behaviour and, perhaps for the lack of theoretical predictions, the study overlooks the role of spatial density, which we find to have a fundamental impact on the emergence of cooperation.

Relevant, although based on different interaction rules, is also Schelling's segregation model [31], in which agents of one type prefer to be surrounded by her own type avoiding the other. Sites are limited to at most a single agent, each of whom will move to a random empty site if their current neighbourhood is not within their tolerance level. From such simple echanisms emerges the complex phenomenon of segregation. Here, we similarly find the emergence of a socially desirable outcome, pollution reduction, via the assortment of agents into compounds. The dynamic network analogue of our work - networked agents playing uniform Prisoner's Dilemmas with the ability to select partners - finds similar cooperator cores and defector peripheries forming from the coevolutionary process, despite the very different game and update rules [3].

# 3 SPATIAL SOCIAL DILEMMAS

### 3.1 Agents, Interaction and Movement

We consider a 2D periodic lattice of size  $L \times L$  populated by  $N \le L^2$  agents. Each site can only be occupied by up to one agent. A lattice site, regardless of inhabitant, is denoted by its 2-vector coordinate

 $r \in \{1, \dots, L\}^2$ . Within this space, agents play a spatial social dilemma, which, for clarity, we frame as a pollution dilemma.

Let the level of pollution at a site r be denoted P(r); furthermore, let the per-capita pollution (PCP) - pollution averaged over occupied sites, recalling that these coincide with N - be denoted  $\hat{P}$ . PCP depends not only on their strategies but also on their spatial assortment. Agents have two strategies available to them: defection (D) i.e. pollution and cooperation (C) i.e. cleaning. Each defector at location  $r_d$  pollutes each location r according to  $P(r) = \frac{1}{r^2}$ , where  $r = \|r - r_d\|$  is the shortest L2 distance from the defector. Moreover, let such pollution be dubbed a pollution cloud or simply a cloud. This allows us to discuss the size and shape of polluted areas succinctly; the cloud of a single defector is spherical and has a  $r^{-2}$  profile.

As the intensity of pollution decreases at further away sites, it is also natural to assume a threshold below which pollution levels are negligible. To this end let us say the pollution cloud from a single defector can only reach a distance R > 1 away. Finally, to deal with the singularity at r = 0, i.e. at the source of pollution, we say the pollution there is simply P(0) = 1. Explicitly, the pollution at site r due to a defector living at site  $r_d$  is

$$P_d(\mathbf{r}) = \begin{cases} 1 & \text{for } r \le 1\\ \frac{1}{r^2} & \text{for } 1 < r \le R\\ 0 & \text{otherwise.} \end{cases}$$
 (1)

where  $r = ||r - r_d||$ .

We conceptualise cooperators as agents who *clean* pollution – for example, the neighbour in lockdown who embraced gardening or picked up litter every week. Formally a cleaner c at site  $r_c$  removes a fixed quantity  $\phi$  of pollution from all sites within a distance 1. In other words the pollution at site r due to a single cleaner at  $r_c$  is given by the following.

$$P_{c}(r) = \begin{cases} -\phi & \text{for } r \leq 1\\ 0 & \text{otherwise.} \end{cases}$$
 (2)

In the case of multiple agents pollution is simply additive, such that if  $P_i(\mathbf{r})$  is the pollution produced/cleansed by agent i at  $\mathbf{r}$ , then the total pollution at  $\mathbf{r}$  is  $P(\mathbf{r}) = \sum_i P_i(\mathbf{r})$ . We allow for negative pollution levels as agents look at the relative, not absolute, levels; the behaviour would be equivalent for some constant non-zero background level.

Cooperation and pollution felt are costly; we consider that every agent i pays  $E_i$ , which can result from a combination of perceived pollution and financial assets. Specifically let f be the fee that an agent pays to clean and g the gain of an agent that defects. As such an isolated agent – at a distance r > R from all other agents – will have an expense of  $E_i = f - \phi$  if she cooperates and  $E_i = 1 - g$  if she defects. Defection is dominant so long as  $f + g > 1 + \phi$ , which, as we will see later is also a sufficient condition for the unique Nash Equilibrium strategy to be defection, at least in the two-player game.

The co-existence of cooperators and defectors will determine the pollution levels felt at each site. This will, in turn, impact agents' movement. We assume that an agent's movement is best-response: that is migrate to an *empty* site within a radius of  $M \geq 0$ , henceforth named the *migratory distance*, with the *lowest level of pollution* so long as it has strictly less pollution than her current site, with ties

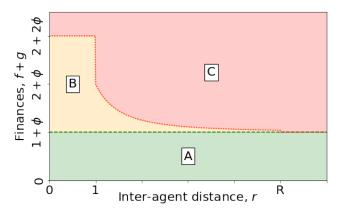


Figure 1: Phase diagram for the two-player game depending on financial parameters f+g and inter-agent distance r. The red dotted line indicates the threshold for the social optimum (SO) while the dashed green line indicates the threshold for the dominant strategy (DS) and unique NE outcome. A) Cleaning is a DS and SO. B) Social dilemma; defection is DS but cleaning is SO. C) Defection is DS and SO.

broken randomly. Note this is not necessarily the same as seeking the best-performing potential neighbour.

# 3.2 Strategy Adoption

We consider a deterministic short-distanced imitation model in which an agent i at position  $r_i$  imitates the strategy of an agent j at site  $r_j$  who has the minimal expense  $E_j$  of all agents within a distance  $M_v$ . Explicitly for  $\sigma_i(t)$  the strategy of i at time t, agent i's strategy at the next time step is  $\sigma_i(t+1) = \sigma_j(t)$  where

$$j = \underset{k: ||\mathbf{r}_k - \mathbf{r}_i|| \le M_{\nu}}{\arg \min} E_k$$
 (3)

and where  $M_{\nu}$  is the *neighbourhood radius*, the furthest distance an agent can be in order to be imitated. In order to reduce complexity we henceforth set  $M_{\nu}=1$  since, in principle, an agent i may act in the following sequence: 1) see a best performing agent j a distance M away, 2) migrate to a location next to her and 3) imitate  $\sigma_{j}$ . Thus, in effect, it does not matter if  $M_{\nu}>1$ , since migration allows an agent to reach a far away alter and subsequently imitate them.

# 4 THEORETICAL ANALYSIS

In this section we present two analytic frameworks. First, a gametheoretic analysis on the  $N \in \{2,3\}$  one-shot game (effectively the first part of a single time-step of the whole game) for static agents in Section 4.1. Second, assuming fixed strategies, we analyse migratory patterns arising out of pollution for  $N \in \{1,2,3\}$  in Section 4.2. Third, we extend the fixed-strategy analysis to the stable structures that arise in larger N-agent cities in Section 4.3 and finally the mechanisms by which migration reduces pollution in Section 4.4.

## 4.1 Static Agents

Two Agents. For an isolated agent *i*, the arrival of agent *j* complicates her strategic choices not only as she now has to consider

 $\sigma_j$  but also consider how far away j is. In Table 1 we first show the expense  $E_i$  of agent i, given her opponent's strategy  $\sigma_j$  if j is a distance r away from her. From these expense values, we arrive at Figure 1 which shows the phase diagram for the financial parameters f+g and the inter-agent distance, highlighting the regions defined by two analytic thresholds: one which separates when defection is dominant and the other which defines when cooperation-cooperation is the social optimum.

Table 1: Two-player game. Expense  $E_i$  for an agent i whose strategy,  $\sigma_i$ , is either Clean (left column) or Defect (right column) with a single neighbour j at distance r away, whose strategy  $\sigma_j$  is Clean (top row) or Defect (bottom row).  $\mathbb{I}[\cdot]$  is an indicator function which is 1 when its argument is true and 0 otherwise.

$(\sigma_j, \sigma_i)$	Clean	Defect	
Clean	$f - \phi$	− <i>g</i> + 1	
	$-\mathbb{I}[r \le 1]\phi$	$-\mathbb{I}[r \le 1]\phi$	
Defect	$f - \phi$	-g + 1	
	$+\mathbb{I}[r \leq 1]$	$+\mathbb{I}[r \leq 1]$	
	$+ \mathbb{I}[r > 1]r^{-2}$	$+\mathbb{I}[r>1]r^{-2}$	

When  $f+g<1+\phi$ , we are in the regime of region A in Figure 1, that is the dominant strategy - and therefore the two-player *Nash Equilibrium* (NE) - is to clean. This coincides with the analysis of the single agent game where an isolated agent's best choice depends on the difference in  $f+g-(1+\phi)$ . If on the other hand  $f+g>1+\phi$  then the dominant strategy - and the two-player NE - is to defect, as in regions B and C.

The *social optimum* is the set of strategies that, in this case, minimises the total expense of both agents. In region C, defection is the social optimum since the financial benefits more than outweigh the environmental factors, which notably depends on the interagent distance r. For  $r \leq 1$  the choice for one agent to clean impacts both agents, while for  $r \leq R$  the choice to defect affects both agents. For r > R the game collapses to two single-agent games each of which has a threshold of  $f + g = 1 + \phi$  above which defection is dominant and below which cleaning is dominant.

Below the red dotted line that defines region C, in regions B and A, the SO is to clean. Only in region B, therefore , where the NE is to defect and the SO is to clean, does a *social dilemma* arise. Given a cloud size of R, a social dilemma is guaranteed to occur for two nearby agents if  $1+\phi< f+g< 1+\phi+R^{-2}$ . Notice finally that even when cooperators clean nothing,  $\phi=0$ , region B can still exist due to precisely the profile of a pollution cloud given by Equation 1. In fact for any non-zero cloud profile  $P_d(r)\neq 0$ , region B always exists and is defined by  $1+\phi< f+g< P_d(r)+\mathbb{I}[r\leq 1]$  where  $\mathbb{I}[\cdot]$  is an indicator function which is 1 when its argument is true and 0 otherwise.

Three Agents. The two agent-case is, though complex, easily tractable and intuitively simple to understand - as shown by Figure 1 - simply by considering the parameters f,g and  $\phi$  as well as the inter-agent distance. The three-agent case, on the other hand, is significantly complicated by spatial arrangement. Even if all three agents are restricted to a single contiguous cluster (that is all

agents have at least one immediate neighbour) there are 12 cases to consider as we do in Table 2. In this case both Nash Equilibrium and social optimum are likely to be mixed strategies.

Some work has been done on the theory of Nash Equilibria in three-player partially asymmetric zero-sum games [30] however in more general cases calculations of mixed Nash Equilibria become computational rather than analytically tractable. In our case, for example, although a straight line of three agents plays a three-player, partially asymmetric game, it is not zero-sum. When in the alternative assortment (the L-shape) the three agents no longer play a partially asymmetric game.

Table 2: Three-player game. Expense  $E_i$  for each of the three players, given their assortment and their strategies  $\sigma_i$ .

Assortment	$(\sigma_1, \sigma_2, \sigma_3)$	$E_1$	$E_2$	$E_3$
	(C, C, C)	$-2\phi + f$	$-3\phi + f$	$-2\phi + f$
(1)	(D, C, C)	$1 - \phi - g$	$1 - 2\phi + f$	$0.25 - 2\phi + f$
	(C, D, C)	$1 - \phi + f$	$1 - 2\phi - g$	$1 - \phi + f$
	(D, D, C)	2-g	$2 - \phi - g$	$1.25 - \phi + f$
(3)	(D, C, D)	$1.25 - \phi - g$	$2 - \phi + f$	$1.25 - \phi - g$
$\cup$	(D, D, D)	2.25 - g	3-g	2.25 - g
2 3	(C, C, C)	$-2\phi + f$	$-3\phi + f$	$-2\phi + f$
	(D, C, C)	$1 - \phi - g$	$1 - 2\phi + f$	$0.5 - 2\phi + f$
	(C, D, C)	$1 - \phi + f$	$1 - 2\phi - g$	$1 - \phi + f$
	(D, D, C)	2-g	$2 - \phi - g$	$1.5 - \phi + f$
	(D, C, D)	$1.5 - \phi - g$	$2 - \phi + f$	$1.5 - \phi - g$
	(D, D, D)	2.5 - g	3-g	2.5 - g

# 4.2 Movement with Few Fixed-Strategy Agents

Here we analyse the migratory patterns that form assuming fixed agent-strategies. Equivalently, the regime of fixed agent-strategies can be thought of as the regime of rapid migration and immensely slow strategic change. Regardless, as strategies are fixed, in this subsection we only deal with the pollution felt by an agent, rather than her full expense. In particular we use the per-capita pollution (PCP)  $\hat{P}$  as a measure of city-wide pollution.

Single Agent. Consider an isolated agent, entirely by herself with no other agents in the city. If she cooperates then her pollution is simply  $-\phi$  and, importantly, she would be at a local minimum – all sites have a pollution of 0 except hers and her immediate neighbouring sites, which have a pollution of  $-\phi$ . As such her optimal migratory strategy would be simply to remain stationary.

On the other hand were she a defector then she would experience a pollution of 1 and thus inhabit a local maximum for pollution. The migratory distance now plays an important factor in her optimal strategy: if  $M \leq 1$  she would be unable to see past sites immediately next to her, so the optimal strategy would be to remain. If instead M > 1 then she is able to move beyond her immediate neighbourhood to find greener pastures. However she is now cursed to endlessly roam since, wherever she ends up, her immediate neighbourhood will be the peak of pollution hence she will move away. Her overall movement is thus Brownian Motion: for 1 < M < R she will move to a random empty site exactly a distance M away and for M > R she will move to a site that is a distance  $R < m \leq M$  away. In either case her direction of movement is random.

Two Defectors. Consider two defectors, 0 and 1, at sites  $r_0$  and  $r_1$  respectively. If the inter-agent distance is less than a cloud size,  $r \le R$ , then both would be weakly repelled by one another. Concretely, if an agent looks to all sites within a distance m, the isopleth with the least amount of pollution is the arc of radius m that is furthest from the opposing defector (see, as an example, Figure 1 in Supplementary Material). As such, assuming agent 0 is fixed in place, if M < R the best locations lie precisely on this isopleth. Otherwise for  $M \ge R$  then she would jump to any point outside of the clouds within range. As the two defectors entirely avoid one another, so long as the space is large enough, then each will feel the effect of only themselves − in other words  $\hat{P} = 1$ .

*Two Cooperators.* Regardless of r, the optimal choice for either cooperator would be to remain stationary. If r = 1, i.e. the two are next to one another, then they already achieve optimal pollution at  $\hat{P} = -2\phi$ , else if r > 1 then they are still at optimal pollution at  $\hat{P} = -\phi$ .

There is a singular degenerate case when one of the cooperators will move. Consider a cooperator  $c_0$  at  $r_{c_0} = (x, y)$  and another  $c_1$  at some  $r_{c_1}$ . If  $c_1$  is diagonally next to  $c_0$  – that is  $r_{c_1} = (x \pm 1, y \pm 1)$  or  $(x \pm 1, y \mp 1)$  – then the site that is coadjacent to both agents has a pollution level of  $-2\phi$  despite each only feeling  $-\phi$ . Either agent will move to this space and stabilise the system with  $\hat{P} = -2\phi$ .

Cooperator and Defector. For r > R the problem reduces to the single agent case, that is the cooperator remains stationary while the defector randomly migrates as in Brownian Motion. In the short term the defector will be unaffected by the cooperator and viceversa, however over a long enough period of time, t = O(r/M), the defector will have drifted close enough to the cooperator to be able to see its effects (i.e. be within distance  $r \le M$  of it). Once this occurs the defector will be attracted towards the cooperator.

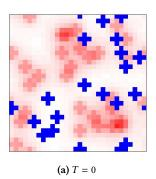
If the cooperator is unaffected by the defector, that is r>R, then in one step the defector will move (at random) into one of the neighbouring sites of the cooperator, while she remains stationary. From this point the distance between them will be less than a cloud size r<R and a game of cat-and-mouse commences, regardless of scheduling and whether they move simultaneously or sequentially. The cooperator will keep trying to run away from the defector but the defector keeps chasing her down, since they both share the same migratory distance M.

Table 3: Behaviour of a 1-cooperator-1-defector system for different values of  $\phi$  and M/R.

	$\phi < 0.25$	$\phi = 0.25$	$\phi > 0.25$
M/R < 1	M-drift	M- and 1-drift	1-drift
$M/R \ge 1$	Teleport	Teleport and 1-drift	1-drift

The cat-and-mouse will carry on forever, but whether or not the defector can ever occupy an adjacent site to the cooperator depends on the ratio of migration to cloud size M/R. If  $M/R \ge 1$  then the cooperator can certainly escape the cloud and will thus spend some of its time being stationary.

This long-distance jump away from the defector (though still within a distance *M*), hence dubbed *teleporting*, causes the cooperator to 1) escape the cloud(s) of the pursuant defector(s) and 2) to



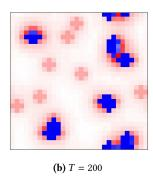


Figure 2: Snapshots at times T of a city of size L=30 harbouring N=50 agents. We see the clustering of cooperators, surrounded by a plethora of defectors, i.e., the formation of compound agents.

land in an empty site that is a (mostly) random direction from the defector. Specifically for the latter, by a (mostly) random direction we mean one that is not necessarily along the direction  $r_c - r_d$ .

On the other hand if M/R < 1 then she will always move as the defector is guaranteed to at least keep her inside the cloud. Moreover given the cooperator c is stuck inside the cloud, i.e. all sites within distance M of her are within the cloud, then the site with the least amount of pollution will be a distance M away exactly along the direction of  $\mathbf{r}_c - \mathbf{r}_d$ . Such movement, where there is a unique site some distance m away that has minimal pollution, we dub an m-drift. In particular, as the defector has the same migratory distance, this will cause the two to drift endlessly along the direction of  $\mathbf{r}_c - \mathbf{r}_d$ . Table 3 showcases this for different values of  $\phi$  and M/R.

Let us also consider the pollution levels, in particular the percapita pollution before and after the two agents have merged. When sufficiently far away from one another r>R then  $\hat{P}=(1-\phi)/2$  whereas once they are next to one another then  $\hat{P}=1-\phi$ . In other words if the cleaning rate is insufficient ( $\phi<1$ ) then pollution is overall increased when the two agents are adjacent. If instead  $\phi>1$  pollution per-capita has significantly decreased. This effect is important in the large N regime where, as we will see in Section 5.2, migration significantly decreases pollution over time for  $\phi>1$  and somewhat increases pollution otherwise. Table 4 summarises the N=2 systems in terms of per-capita pollution.

Table 4: Per-capita pollution  $\hat{P}$  for the N=2 system with different number of defectors D. The left column gives values of  $\hat{P}$  if the two agents are sufficiently far away r > R while the right column gives values for when they are adjacent r=1.

	r = 1	r > R
D = 0	$-2\phi$	$-\phi$
D = 1	$1 - \phi$	$\frac{1-\phi}{2}$
D=2	2	1

### 4.3 Stable Clusters

In this section we analyse small configurations of agents which are theoretically stable; we dub *compound agent*, or *agent cluster*, as a set of agents spatially near one another that behaves, effectively, as one collective. These *compound agents* are critical in how migration can affect pollution. In particular the stability, formation and clustering of compound agents allow us to understand and predict macro-scale phenomenon even for large *N* or *L*. For snapshots of their formation see Figure 2 or see the GIFs in the Supplementary Material.

*Drifters.* For sparse cities any local areas with very few agents will exhibit behaviour similar, if not identical, to the two agent case, due to the short-range nature of interactions. Consider a cooperator c with several defectors in hot pursuit. If c drifts - either because they cannot escape the defectors' clouds and so moves to a neighbouring site or because  $\phi$  is sufficiently high that a neighbouring site to c has less pollution than all other sites - then the defectors will equally drift to the same relative position prior to the move. In this way the set of c and her defectors form a compound agent that collectively drifts, as exemplified by the two-agent case with D=1.

Cooperative Clusters. Consider a cooperator c that has  $d \leq 4$  defectors as immediate neighbours ( $|r_c - r_d| = 1$ ). If  $\phi > d$  then regardless of M/R, the site of minimal pollution for c will either be a) the empty site(s) immediately next to her if d < 4 or b)  $r_c$  if d = 4, i.e. all the sites that she cleans are full. In case a) her best option would be to 1-drift/teledrift - a teleport where all candidate sites are within distance 1 - into one of the empty sites that she cleans, after which the defectors will follow suit. This compound agent of c and the d defectors now moves collectively via 1-drifts or teledrifts, as above. On the other hand, in case b), the optimal strategy for c is to become stationary as there are no sites within range that has strictly less pollution than  $r_c$ . The defectors' optimal strategy would subsequently be to stay in place. In other words this compound agent, a cooperator entirely surrounded by defector, is fully stabilised, in arrangement and movement, due to the defectors.

Consider now several drifters in the lattice. When two drifters, collide two (or more) constituent cooperators may end up occupying adjacent sites. In this case both cooperators feel the cleansing effects of themselves and of each other. As such the two cooperators will, with very high probability, be stabilised by one another to the extent that no defectors could knock them away from one another. To see this consider, the case of two drifting clusters one consisting of a cooperator  $c_1$  surrounded by  $d_1 < 4$  defectors the other consisting of cooperator  $c_2$  surrounded by  $d_2 < 4$  defectors. A sufficient condition for cooperators stability is  $\phi > (d_1 + d_2)/2$ . For a stricter lower bound, i.e., a necessary condition, one would need to consider the specific spatial arrangement. For example, for  $d_1 = d_2 = 3$  each cooperator has a pollution level of  $P = 4.25 - 2\phi$ ; therefore the necessary condition would be  $\phi > 2.125$ .

Depending on  $\phi$  and the spatial configuration, the collision will generically be enough to stabilise both cooperators. For a site r to be more appealing than either  $c_1$  or  $c_2$  's current site there needs to be at least 2 other cooperators,  $c_4$  and  $c_5$ , neighbouring site r. But should such a site exist, then there is a reasonable chance either  $c_4$  or  $c_5$  will immediately occupy it. In other words, having such an attractive site existing in range and for no other agents to move in first is generally unlikely.

Finally, taking the inverse perspective, we see that for a fixed  $\phi=a$  then d< a defectors can stably surround a single cooperator. Stability comes from the cooperator experiencing negative pollution at her site  $P(r_c)=d-a$ , and thus having no incentive to teleport

away, but may still (tele) drift. Defectors similarly have  $P(\mathbf{r}_d) < d-a$ , as they are further than 1 space away from one another, and are therefore also stable.

## 4.4 Beyond Small Agent Systems

Our theoretical analysis of small fixed-strategy systems suggests two hypotheses on mechanisms for pollution reduction, which we will substantiate for large (N=L=50) systems using agent-based simulations in Section 5.2.

Hypothesis 1. Under fixed strategies, migration reduces PCP.

This does so by a two-fold mechanism. One, that defectors kick otherwise stationary cooperators out of complacency and cause them to move sites. We can clearly see this behaviour already from the two-agent and single-agent cases. Two, as cooperators move and are pushed around by defectors, they will eventually collide with one another thus forming stable clusters. Because of this fact, all the constituents generally experience lower amounts of pollution. These compounds will have a cooperator core and a defector periphery or border (see Figure 2). The defectors on the outskirts feel the effects of one or two cooperators and a minimal amount from their defective neighbours, while the core enjoy the effects of multiple (up to 4) cooperators. The cooperators stabilise one another even with these defectors who attempt to penetrate the core. As a result per-capita pollution drops.

Hypothesis 2. Migratory defectors destabilise single cooperators into drifters. The collision of multiple drifters cause stable clusters to form. All agents in a compound experience lower pollution, particularly the cooperators in the core, and hence PCP drops.

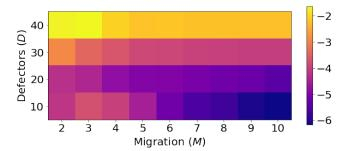
### 5 EXPERIMENTAL ANALYSIS

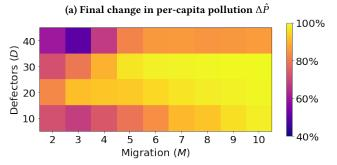
# 5.1 Experimental Setup

Below we present the results from three different experiments, each with slightly different parameter setups. All simulations, however, share the same environmental factors (R and  $\phi$ ) of pollution with clouds of size R=6 and a cleaning rate of  $\phi=5$ , for a city of fixed size L=50 running for T=201 timesteps over multiple runs. The code can be found in the Supplementary Materials.

Fixed Strategies. First, we fix strategies to isolate the effects of migration on pollution and to validate our hypotheses. To do so we look at a city of N=50 agents across a variety of migratory distances M and initial number of defectors D (alongside C=N-D cooperators) across 50 runs. In particular, as we are only concerned by migration, the financial parameters (f and g) bare no effect in this case. In doing so we can verify both hypotheses and build an intuition to how migration impacts a city absent strategic evolution.

Cooperation Stability. Second, we allow strategies to evolve, again with N=50 agents but focusing on initial conditions with a majority of defectors, D=30. Financial parameters are now set to f=g=3.5 such that  $1+\phi < f+g < 2+2\phi$ , in other words agents next to one another feel a social dilemma (region B in Figure 1) while those further away benefit from defection always (region C). In order to explore the phase space of possible configurations more efficiently we further introduce a mutation rate  $\epsilon=0.01$  whereby an agent has probability  $\epsilon$  to flip her strategy and  $1-\epsilon$  to imitate





(b) Percentage of agents that formed clusters

Figure 3: Fixed-strategy agents. a) A heat map of the final change in per-capita pollution  $\Delta \hat{P}$ ; negative values are overall reductions in pollution, while positive values are increases in pollution. b) The percentage of agents that formed clusters after T=201 time-steps. The migratory distance M is varied along the x-axis while the number of defectors D lies on the y-axis.

a nearest neighbour by the mechanism outlined in Section 3.2. To compensate for the noise we ran the simulations over 300 runs.

Density Dependence. Third, we investigate the dependence on density by varying the number of agents  $N \in \{5, 10, \cdots, 100\}$  while fixing the city size L = 50. The number of initial defectors is always fixed D = 0.6N. As we still vary M to compensate for computation time we reduce runs to 200 per set of parameters.

#### 5.2 Fixed Strategies

In absence of genuine units of pollution, such as parts per million (ppm) of CO<sub>2</sub>, we use the initial value of per-capita pollution  $\hat{P}(0)$  as a baseline to compare  $\hat{P}(t)$  against and quantify how migration affects PCP; if  $\hat{P}(t) - \hat{P}(0) > 0$  then individuals are worse off than how they started, whereas if  $\hat{P}(t) - \hat{P}(0) < 0$  then there is a decrease in pollution. To account for stochastic effects we report a time-average over the final 50 time-steps. For the full evolution of  $\hat{P}$  over time see Figure 2 in the Supplementary Material.

To verify Hypothesis 2, we observe all the compounds at the end of each run. Computationally, a compound is taken to be a set of agents that occupy a contiguous sub-region of the city, for example if agent 0 is adjacent to agent 1 and 1 is adjacent to 2 then  $\{0, 1, 2\}$  is taken to be a compound. From this ensemble of clusters, we get an average number of clusters, the average size of clusters and the fraction of the population that exists inside a cluster per run.

As we see in Figure 3a there are two major factors that lead to an increase in the reduction in pollution (i.e. agents are better off than being housed at random): a decrease in D and an increase in M. We also find that an increase in  $\phi$  also reduces pollution.

The first trend is fairly self-explanatory: the fewer the defectors the smaller the competition to live next to a cooperator. Equivalently, there are more cooperators and thus more clean sites available for an agent to move into. The increase in  $\phi$  has two effects: first for the same number of cooperators C, a higher  $\phi$  naturally removes more pollution by definition; second is its effect on the stability of clusters (Section 4.3) allowing for larger clusters to form.

This thus leads us naturally to the trends due to M. For a start, when  $\phi$  is very low ( $\phi < 1$ ) migration benefits defectors far more than it benefits cooperators. The reason for this is that cooperative clusters are very difficult to stabilise for low  $\phi$ . By the analysis of Section 4.3, a single cooperator can only stably neighbour  $d < \phi$  defectors, in other words only drifters are even meta-stable, in so far as they teleport together. When two such drifters collide even the double cleaning by two cooperators cannot fully stabilise the compound. As such the likelihood to form bigger clusters which are stable becomes negligible.

On the other hand, for all other  $\phi$ , there is a large reduction in  $\hat{P}$  for larger M (see Figure 3 in Supplementary Material) and thus have compelling evidence for Hypothesis 1. Now, in order to verify the mechanism for this effect, in other words Hypothesis 2, we look to Figure 3b. First, we see that over half of the population over time have gravitated towards each other and formed clusters. Moreover there is a clear correlation between the migratory distance M and the percentage of agents in clusters, confirming our analysis that migration promotes clustering.

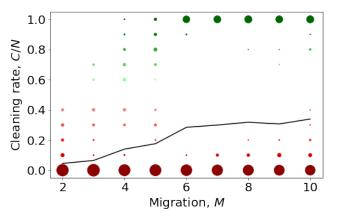


Figure 4: Final cleaning rate after T=201 timesteps against different values of migration M. The black line represents the ensemble mean while the vertical line of coloured circles represent the empirical distribution as a histogram over 300 runs. The colour and center of a circle denotes the location of the bin while size denotes the bin count.

We find that clusters grow larger and more numerous the more mobile agents are. For a large enough  $\phi$  where compounds are stable, it is simply a matter of time that the disorder of random allocations organises itself into ordered and stable clusters. In this way, a higher

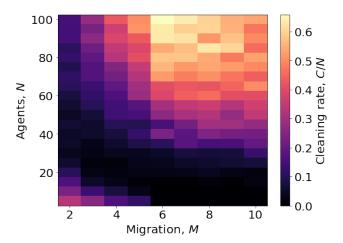


Figure 5: For a range of migratory distance M (x-axis) and number of agents N (y-axis), a heatmap of final mean cleaning rate C/N is plotted. For cross-sections see Figure 4 in Supplementary Material.

*M* is akin to a higher speed of movement, or equivalently a shorter amount of time, in the agents' frame of reference, to stabilise.

# 5.3 Cooperation Stability

We now focus on agents that are able to migrate and imitate strategies. In Figure 4 we see for cities of N=50 agents migration tends to increase the ensemble mean cleaning rate C/N (for the analogous distribution in per-capita expense see Figure 3 in Supplementary Material). It does so by abruptly transferring some of the mass of the defection peak at C/N=0 to the cooperation peak at C/N=1.

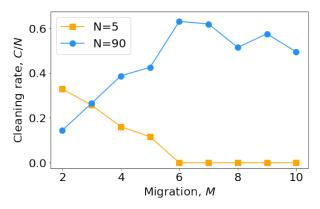
As shown by Figure 4, this abrupt transition occurs at M=R=6 when suddenly a significant cooperative peak appears. From Section 4.2 the significance of M=R is clear: agents are now able to escape the pollution clouds of neighbouring defectors. After this threshold, however, migration becomes a double-edged sword. Cooperators can *escape* defectors yet defectors can *chase* cooperators. In particular, although stable cooperative compounds can form, further away defectors can infiltrate these compounds and potentially destroy them as proposed in Hypothesis 2. As such we see a broadening of both peaks such that not all runs end in pure cooperation nor pure defection.

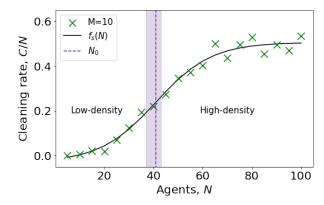
# 5.4 Density Dependence

Here we look at how the city density impacts migration and pollution. In particular we will see that for dense cities migration improves cleaning rate while in sparse cities migration facilitates more defection. For that we need a formal treatment of density.

Consider a city of size L which contains N agents, a fraction  $\delta$  of which are defectors such that  $D = \delta N$ . For pollution clouds of area A, the total amount of cloud area is given by DA. A necessary condition for the entire city to be covered in pollution clouds, assuming no overlaps, is for  $L^2/(DA) \ge 1$ , or similarly for the number of agents to exceed some critical value  $N \ge N_*$ , given below.

$$N_* = \frac{L^2}{\delta A} \tag{4}$$





(a) Dependence on migration for low- and high- density cities.

(b) For high migration, the dependence on density is sigmoidal.

Figure 6: Final cleaning rate for a range of different migratory distances M (left figure) and different number of agents N (right figure). a) Two trend lines for a low-density (N = 5; orange squares) and high-density (N = 90; blue circles) city. b) Cleaning rate as a function of density for M = 10; solid black line represents the sigmoid  $f_S(N)$  found by ordinary least squares, the dashed purple line the inferred parameter  $N_0$  and the shaded purple area the theoretical bounds on  $N_*$ , namely  $N_*$ ,  $N_*$ .

In particular we use  $N_*$  to define the high-density and low-density regimes as  $N \geq N_*$  and  $N < N_*$  respectively. As we will see from Figure 6b, this not only has *a priori* physical meaning but coincides with an important threshold that emerges out of the dynamics. Note that for perfectly circular clouds, the area of an individual cloud is  $A = \pi R^2$  while for discretised circles  $A = A_d \leq \pi R^2$  - there is in general no explicit form for  $A_d$  given arbitrary R, however this can be found algorithmically. As such we can bound  $N_* \in [N_*^-, N_*^+]$  where  $N_*^- = L^2/(\pi R^2)$  and  $N_*^+ = L^2/A_d$ . For our specific physical parameters (L = 50, R = 6) we find the lower bound on  $N_*$  as  $N_*^- = 36.84$  (4s.f.) and the upper bound as  $N_*^+ = 42.96$  (4s.f.).

Looking at Figures 5 and 6a one can see that the two density regimes do behave very differently. In low-density cities ( $N < N_*$ ) migration reduces the cleaning rate and often leads to mass defection (black and dark regions for  $N \lesssim 40$ ). In the sparse city, agents largely teleport around and, due to the comparative size of a cloud versus a cleaning area, are more likely to encounter a defector than a cleaner. In this way, cleaners are very unlikely to cluster together and thus cleaning cannot be sustained and stabilised.

In contrast, in high-density cities ( $N \ge N_*$ ) migration improves cleaning rate by giving agents more manoeuvrability to first escape defectors and second, as a cooperator, quickly cluster with other cooperators. By speedily forming compound agents with stable cooperator cores cleaning becomes a viable strategy. Not all cities will reach 100% cooperation or defection - although these are certainly meta-stable states up to some mutations - and in those with somewhat intermediate values of cleaning rate, a compound of cleaners surrounded by defectors is a common motif.

Finally, Figure 6b shows that the value of this threshold, by which to define high- and low- density regimes, does coincide with  $N_*$ . In the latter we fit a sigmoid,  $f_s(N) = \theta(1 + \exp(-k(N-N_0))^{-1} + b)$ , to the final cleaning rate for lengthy migration M=10 by ordinary least squares and infer the parameters as  $(\theta, N_0, k, b) = 0$ 

(0.5344, 40.98, 0.08862, -0.02870). In particular notice that the midpoint of the sigmoid,  $N_0$ , lies within the bounds of our theoretical  $N_*$  of [36.84, 42.96] confirming that there is a qualitative difference between the high- and low- density cities.

## 6 CONCLUSION

We provided a theoretical and computational analysis of migration in spatial public good games, stylised as urban pollution, showing that migration enables the formation of stable compounds contiguous sets of agents that behave collectively - which in turn reduces the per-capita pollution over time. As agents imitate the strategies of their neighbours, migration leads to a form of strategic coexistence and polarisation. Coexistence is due to the formation of stable compounds, a core of cooperators who stabilise one another surrounded by a periphery of defectors. Polarisation on the other hand occurs because compounds are either destabilised into mass defection or the cores fully engulf the periphery such that all defectors flip into cooperators.

Contrarily to what believed in the literature, migration does not, alone, promote cooperation. We identified a density threshold below which migration favours defectors and above which it favours cooperators. For sparse cities, defectors are able to effectively follow cooperators preventing stable cooperative clusters to emerge. For dense cities, migration allows cooperators to quickly find one another, cluster and stabilise, thus resisting the allure of defectors.

An interesting and important line of research to follow concerns the policy implications. From a system designer point of view we want to use our findings to suggest potential policies - such as the introduction of 'parks' as areas of fixed negative pollution, which may serve as nucleation points for cooperators (and defectors) to cluster around. Moreover in reality movement is almost always costly, and thus presents an important avenue for future work. Finally, finding suitable datasets to test the model against real-world application is an important research direction.

#### **ACKNOWLEDGMENTS**

This work was supported by Engineering and Physical Sciences Research Council grant EP/S022244/1 for the MathSys CDT.

#### **REFERENCES**

- Christina Athena Aktipis. 2004. Know when to walk away: contingent movement and the evolution of cooperation. *Journal of Theoretical Biology* 231, 2 (Nov 2004), 249–260
- [2] Nicolas Anastassacos, Julian García, Stephen Hailes, and Mirco Musolesi. 2021. Cooperation and reputation dynamics with reinforcement learning. arXiv preprint arXiv:2102.07523 (2021).
- [3] Jacques Bara, Paolo Turrini, and Giulia Andrighetto. 2022. Enabling imitation-based cooperation in dynamic social networks. Autonomous Agents and Multi-Agent Systems 36, 2 (31 May 2022), 34. https://doi.org/10.1007/s10458-022-09562-w
- [4] Maxwell N. Burton-Chellew, Claire El Mouden, and Stuart A. West. 2016. Conditional cooperation and confusion in public-goods experiments. PNAS 113, 5 (2016), 1291–1296. https://doi.org/10.1073/pnas.1509740113 arXiv:https://www.pnas.org/content/113/5/1291.full.pdf
- [5] Damon Centola and Andrea Baronchelli. 2015. The spontaneous emergence of conventions: An experimental study of cultural evolution. PNAS 112, 7 (2015), 1989–1994. https://doi.org/10.1073/pnas.1418838112 arXiv:https://www.pnas.org/content/112/7/1989.full.pdf
- [6] Urs Fischbacher, Simon Gächter, and Ernst Fehr. 2001. Are people conditionally cooperative? Evidence from a public goods experiment. *Economics Letters* 71, 3 (2001), 397 – 404. https://doi.org/10.1016/S0165-1765(01)00394-9
- [7] Felix Funk and Christoph Hauert. 2019. Directed migration shapes cooperation in spatial ecological public goods games. PLOS Computational Biology 15, 8 (08 2019), 1–14. https://doi.org/10.1371/journal.pcbi.1006948
- [8] Jelena Grujić, Carlos Gracia-Lázaro, Manfred Milinski, Dirk Semmann, Arne Traulsen, José A. Cuesta, Yamir Moreno, and Angel Sánchez. 2014. A comparative analysis of spatial Prisoner's Dilemma experiments: Conditional cooperation and payoff irrelevance. Scientific Reports 4, 1 (11 Apr 2014), 4615. https://doi.org/10. 1038/srep04615
- [9] The Ann Han, Simon Lynch, Long Tran-Thanh, and Francisco C. Santos. 2018.
   Fostering Cooperation in Structured Populations Through Local and Global Interference Strategies. In IJCAI'18. AAAI Press, 289–295. https://doi.org/10. 24963/ijcai.2018/40
- [10] The Anh Han, Luís Moniz Pereira, Francisco C. Santos, and Tom Lenaerts. 2013. Why is It so Hard to Say Sorry? Evolution of Apology with Commitments in the Iterated Prisoner's Dilemma. In IJCAI'13. AAAI Press, Beijing, China, 177–183.
- [11] Dirk Helbing and Wenjian Yu. 2008. Migration as a mechanism to promote cooperation. Advances in Complex Systems 11, 04 (2008), 641–652.
- [12] Dirk Helbing and Wenjian Yu. 2009. The outbreak of cooperation among success-driven individuals under noisy conditions. *PNAS* 106, 10 (2009), 3680–3685. https://doi.org/10.1073/pnas.0811503106 arXiv:https://www.pnas.org/content/106/10/3680.full.pdf
- [13] Benedikt Herrmann, Christian Thöni, and Simon Gächter. 2008. Antisocial Punishment Across Societies. Science 319, 5868 (2008), 1362–1367. https://doi.org/10.1126/science.1153808 arXiv:https://www.science.org/doi/pdf/10.1126/science.1153808
- [14] Edward Hughes, Joel Z Leibo, Matthew G Phillips, Karl Tuyls, et al. 2018. Inequity aversion improves cooperation in intertemporal social dilemmas. In NeurIPS, Vol. 31. https://proceedings.neurips.cc/paper/2018/file/ 7fea637fd6d02b8f0adf6f7dc36aed93-Paper.pdf
- [15] Joel Z Leibo, Vinicius Zambaldi, Marc Lanctot, Janusz Marecki, and Thore Graepel. 2017. Multi-agent reinforcement learning in sequential social dilemmas. In AAMAS'17. IFAAMAS, 464–473.

- [16] Ramona Merhej, Fernando P Santos, Francisco S Melo, Mohamed Chetouani, and Francisco C Santos. 2022. Cooperation and learning dynamics under risk diversity and financial incentives. In Proceedings of the 21st International Conference on Autonomous Agents and Multiagent Systems. 908–916.
- [17] Ramona Merhej, Fernando P Santos, Francisco S Melo, and Francisco C Santos. 2021. Cooperation between Independent Reinforcement Learners under Wealth Inequality and Collective Risks. In AAMAS'21. 898–906.
- [18] Martin A Nowak and Robert M May. 1992. Evolutionary games and spatial chaos. Nature 359, 6398 (1992), 826–829.
- [19] Hisashi Ohtsuki, Christoph Hauert, Erez Lieberman, and Martin A. Nowak. 2006. A simple rule for the evolution of cooperation on graphs and social networks. *Nature* 441, 7092 (01 May 2006), 502–505. https://doi.org/10.1038/nature04605
- [20] Ana Paiva, Fernando P Santos, and Francisco C Santos. 2018. Engineering prosociality with autonomous agents. In AAAI'18.
- [21] Matjaž Perc, Jesús Gómez-Gardenes, Attila Szolnoki, Luis M Floría, and Yamir Moreno. 2013. Evolutionary dynamics of group interactions on structured populations or program. Journal of the popula occident in program of programs. 2012;3(2):2323-2323-2323.
- lations: a review. Journal of the royal society interface 10, 80 (2013), 20120997.
  [22] Flávio L Pinheiro and Fernando P Santos. 2018. Local Wealth Redistribution Promotes Cooperation in Multiagent Systems. In AAMAS'18. 786–794.
- [23] David G. Rand, Martin A. Nowak, James H. Fowler, and Nicholas A. Christakis. 2014. Static network structure can stabilize human cooperation. PNAS 111, 48 (2014), 17093–17098. https://doi.org/10.1073/pnas.1400406111 arXiv:https://www.pnas.org/content/111/48/17093.full.pdf
- [24] Bijan Ranjbar-Sahraei, Haitham Bou Ammar, Daan Bloembergen, Karl Tuyls, and Gerhard Weiss. 2014. Theory of cooperation in complex social networks. In AAAI'14
- [25] Carlos P. Roca and Dirk Helbing. 2011. Emergence of social cohesion in a model society of greedy, mobile individuals. Proceedings of the National Academy of Sciences 108, 28 (2011), 11370–11374. https://doi.org/10.1073/pnas.1101044108 arXiv:https://www.pnas.org/doi/pdf/10.1073/pnas.1101044108
- [26] Johannes Rode and Alexander Weber. 2016. Does localized imitation drive technology adoption? A case study on rooftop photovoltaic systems in Germany. Journal of Environmental Economics and Management 78 (2016), 38–48. https://doi.org/10.1016/j.jeem.2016.02.001
- [27] Francisco C Santos and Jorge M Pacheco. 2011. Risk of collective failure provides an escape from the tragedy of the commons. PNAS 108, 26 (2011), 10421–10425.
- [28] Fernando P Santos, Samuel Mascarenhas, Francisco C Santos, Filipa Correia, Samuel Gomes, and Ana Paiva. 2020. Picky losers and carefree winners prevail in collective risk dilemmas with partner selection. Autonomous Agents and Multi-Agent Systems 34, 2 (2020), 1–29.
- [29] Fernando P Santos, Jorge M Pacheco, and Francisco C Santos. 2018. Social norms of cooperation with costly reputation building. In AAAI'18.
- [30] Atsuhiro Satoh and Yasuhito Tanaka. 2018. Nash equilibrium of partially asymmetric three-players zero-sum game with two strategic variables. https://doi.org/10.48550/ARXIV.1809.02465
- [31] Thomas C. Schelling. 1971. Dynamic models of segregation. The Journal of Mathematical Sociology 1, 2 (1971), 143–186. https://doi.org/10.1080/0022250X. 1971.9989794 arXiv:https://doi.org/10.1080/0022250X.1971.9989794
- [32] Joe Yuichiro Wakano, Martin A. Nowak, and Christoph Hauert. 2009. Spatial dynamics of ecological public goods. PNAS 106, 19 (2009), 7910–7914. https://doi.org/10.1073/pnas.0812644106 arXiv:https://www.pnas.org/content/106/19/7910.full.pdf
- [33] Michael Wooldridge. 2009. An introduction to multiagent systems. John Wiley & Sons.
- [34] Jason Xu, Julian Garcia, and Toby Handfield. 2019. Cooperation with bottomup reputation dynamics. In Proceedings of the 18th International Conference on Autonomous Agents and MultiAgent Systems. 269–276.
- [35] Sixie Yu, David Kempe, and Yevgeniy Vorobeychik. 2021. Altruism Design in Networked Public Goods Games. In IJCAI'21, Zhi-Hua Zhou (Ed.). 493–499. https://doi.org/10.24963/ijcai.2021/69